









National Training of Trainers for



6 March 2020 | New Delhi

Information Management

in the context of COVID-19

Rational for Data and Information for COVID-19 preparedness and response

- For tracking of cases and contacts and to provide care and treatment
- For rapid detection of new cases where the SARS-CoV-2 is not circulating;
- To provide epidemiological information to conduct risk assessments at all levels; and
- To provide epidemiological information to guide preparedness and response measures at all levels.

Types of Data and Information

needed for COVID-19 preparedness and response

- List and details of cases and contacts
- Location and details of health facilities
- Location and details of laboratories
- List of health workforce (all cadre)
- List of contacts of partners
- List of information products (line lists, situation reports)
- Data dictionary with metadata
- Up-to-date case definitions

Characters of Data and Information

needed for COVID-19 preparedness and response

Essential attributes

- Timely
- Accurate
- Reliable
- Complete
- Private
- Confidential
- Secure











for managing COVID-19

National web-enabled information platform

for managing COVID-19



To have near to real time Single Integrated Portal to access information on 2019 nCoVs (a single source of truth) data



Bird-eye-visualization to support data based Decision making



National-level monitoring and Status of implementation, To provide better care in terms of availability of equipments and Preparedness Healthcare

for managing COVID-19

URL: http://ncdc.nhp.gov.in/

Login Credentials will be shared separately

The Application mainly build for two level users:

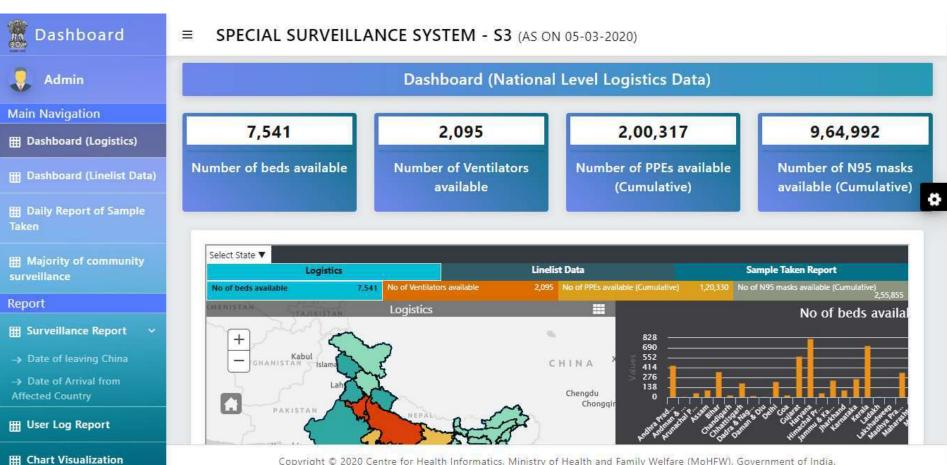
Data entry and dashboard at State level

(all data entry officers will be provided with credentials of this application for making entries)

Dashboard for data viewing at both State and National Level

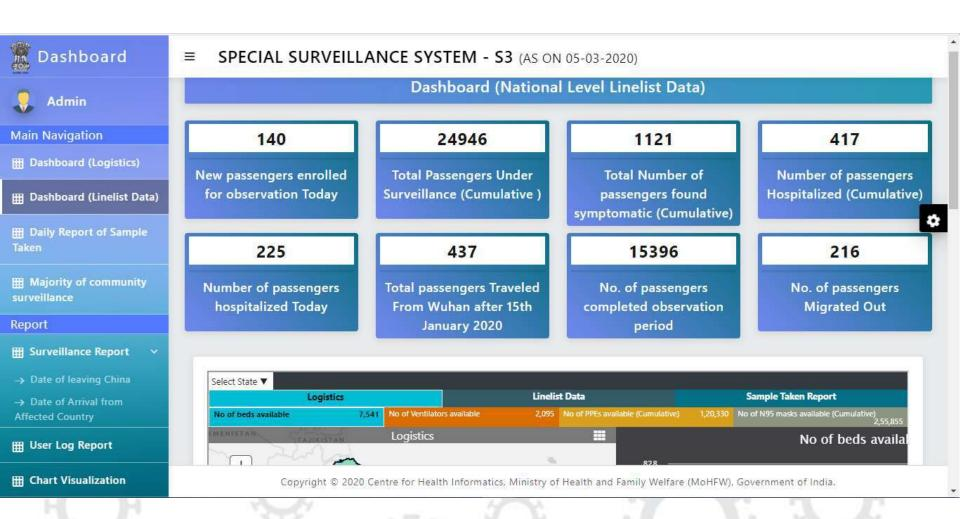
for managing COVID-19

National Level User's Dashboard: Logistics



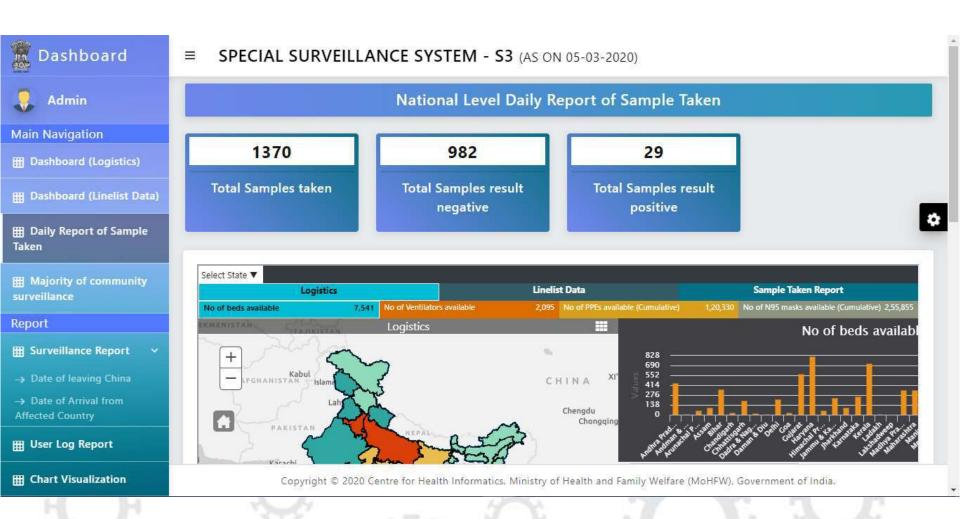
Copyright © 2020 Centre for Health Informatics, Ministry of Health and Family Welfare (MoHFW), Government of India.

for managing COVID-19 National Level User's Dashboard: Line listing of Passengers

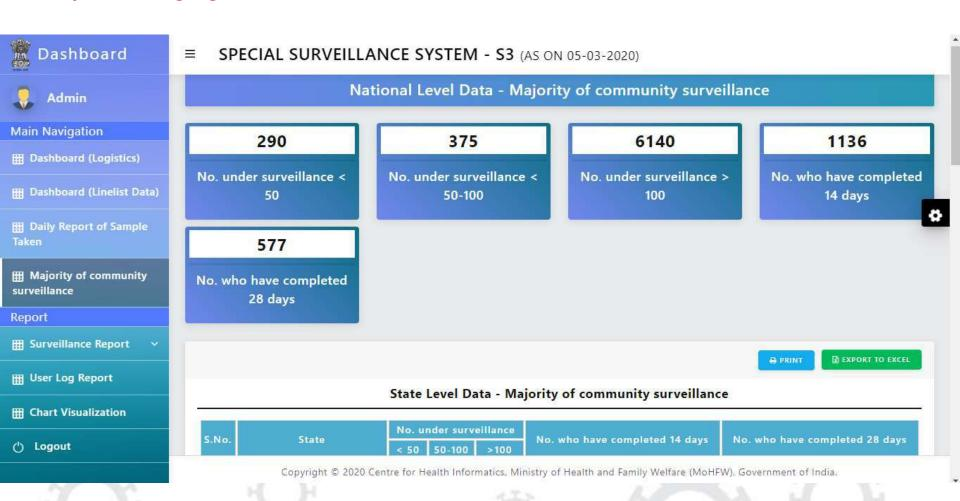


for managing COVID-19

Daily Report of Sample Taken



for managing COVID-19 National Level User's Dashboard: Community Surveillance



for managing COVID-19

National Level User's Dashboard:

Surveillance Report (Date of Arrival from Affected Country)

Dashboard

Admin

Main Navigation

Dashboard (Logistics)

Dashboard (Linelist Data)

Daily Report of Sample Taken

Majority of community surveillance

Report

Surveillance Report

Date of leaving China

→ Date of Arrival from Affected Country

Ⅲ User Log Report

Ⅲ Chart Visualization

■ SPECIAL SURVEILLANCE SYSTEM - S3 (AS ON 05-03-2020)

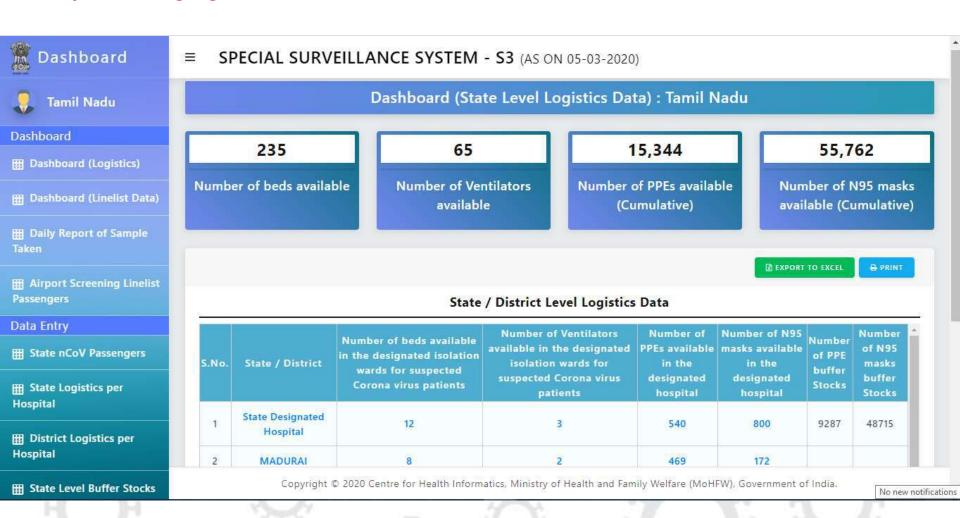
Surveillance Report (Traceable - Reference Date of Arrival from Affected Country)

			Day 1	Day 2	Day 3	Day 4	Day 5	Day 6	Day 7	Day 8	Day 9	Day 10	Day 11	Day 12	Day 13	Day 14	Day 15	Day 16	Day 17	Day 18	D 1
Migrated In	From China		64	179	175	231	167	226	345	457	799	532	192	798	301	94	99	133	108	163	2.
	Other Country		61	177	148	225	157	217	339	437	786	510	176	776	287	68	72	105	75	116	10
Observation	Under Surveillance	Home Quarantined	44	145	121	187	117	193	290	368	677	471	128	706	236	53	70	74	29	76	4
		Hospitalized	-1	10	10	1	2	2	7	9	9	4	4	10	16	2	-1	2	2	4	7,0
	Surveillance Completed		0	0	17	0	0	0	0	0	0	0	0	1	3	0	0	0	1	0	ť
ls- Hospitalized			1	11	13	1	7	3	9	9	10	4	8	11	17	2	1	2	3	3	1
Sample Collected	Positive		0	0	0	1	0	0	0	1	2	0	1	0	14	1	0	0	1	0	(
	Negative		0	1	2	2	10	2	8	11	23	6	11	14	2	5	8	7	9	7	1
	Invalid		0	0	0	0	0	0	0	0	0	0	0	0	0	0	0	0	0	0	- (
	Sample rejected		0	0	0	0	2	0	0	0	0	0	0	0	0	0	0	0	0	1	1
	Result																				

Copyright © 2020 Centre for Health Informatics, Ministry of Health and Family Welfare (MoHFW), Government of India.

for managing COVID-19

State Level User's Dashboard



for managing COVID-19

State Level Users: Data Entry pages

Data entry forms

State nCoV Passengers State Logistics per Hospital

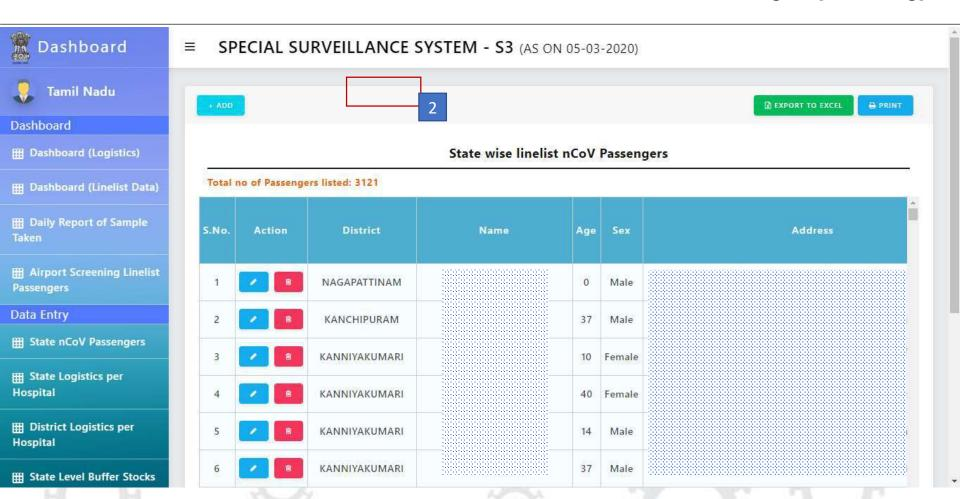
District Logistics per Hospital

State Level
Buffer Stocks

District Level Buffer Stocks

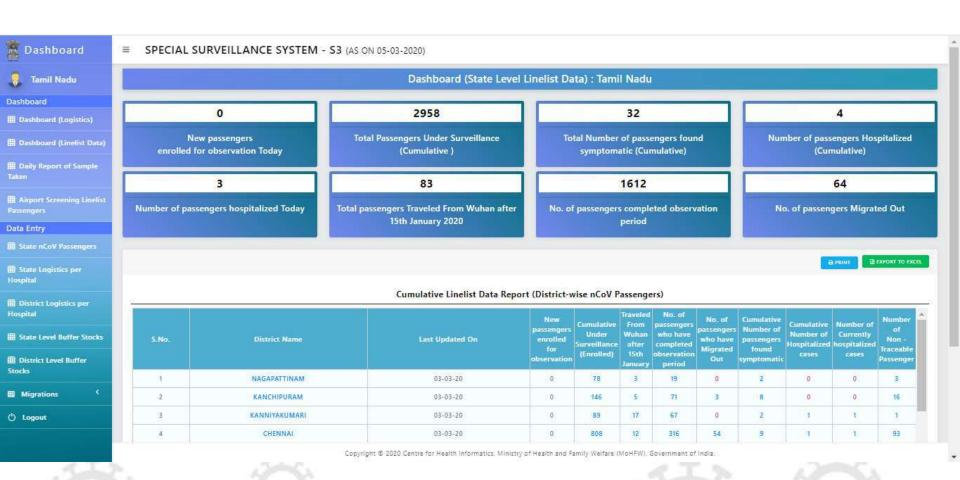
for managing COVID-19

State Level User: State nCoV Passengers (line listing)



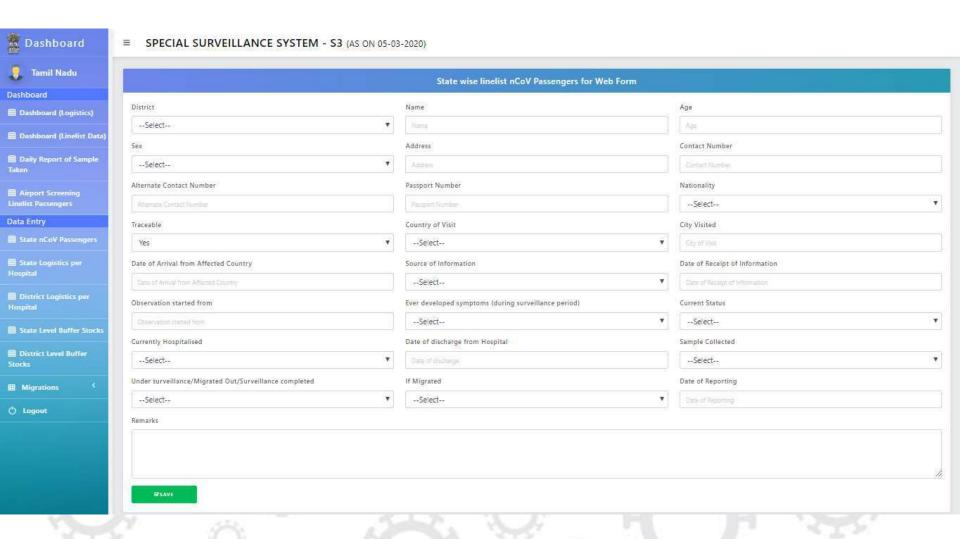
for managing COVID-19

State Level User: State Line list Dashboard



for managing COVID-19

State Level User: State nCoV Passengers (data entry)



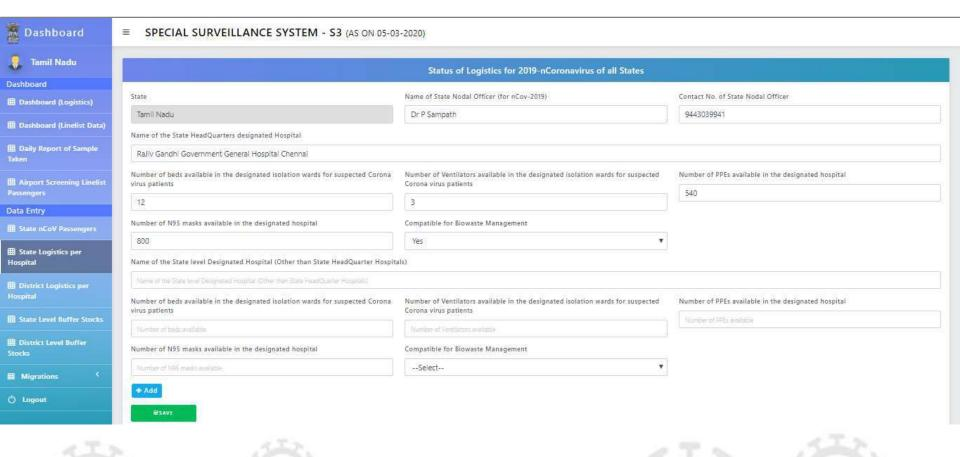
for managing COVID-19

State Level User: State Logistic Dashboard



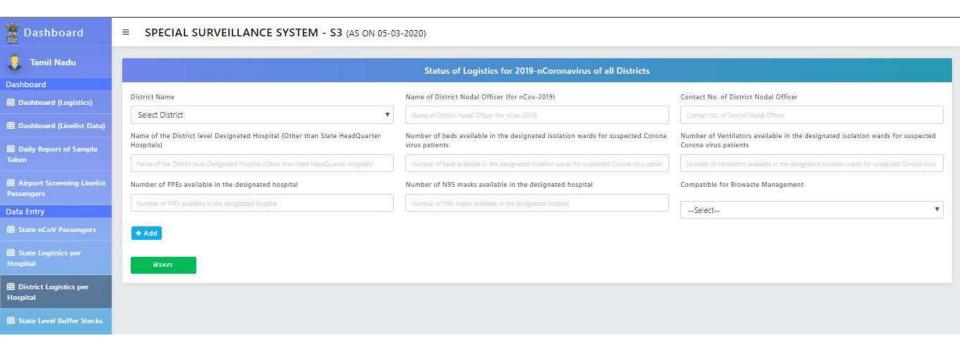
for managing COVID-19

State Level User: State Logistic Hospitals Form



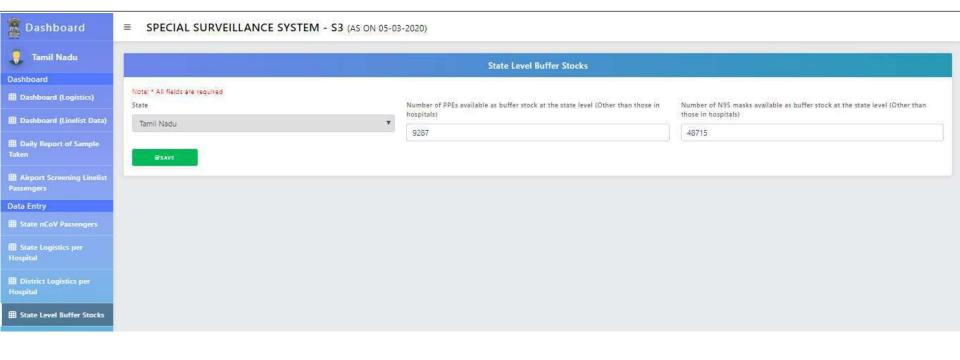
for managing COVID-19

State Level User: District Logistic form for Hospitals



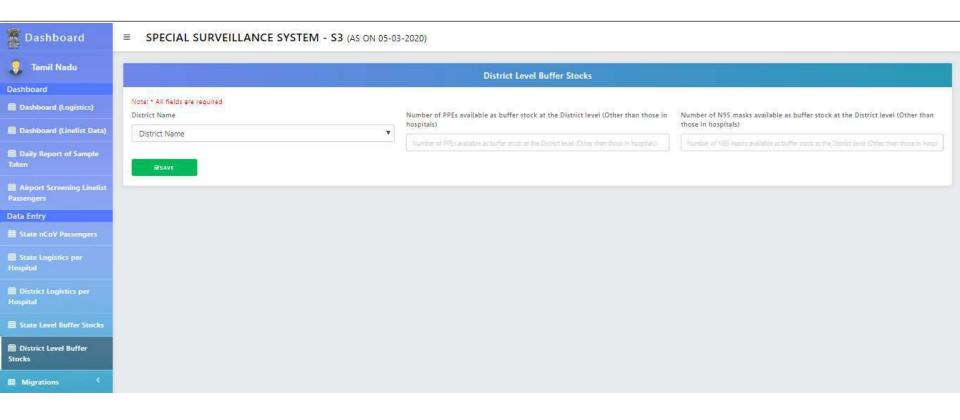
for managing COVID-19

State Level User: State Logistic Buffer Stocks



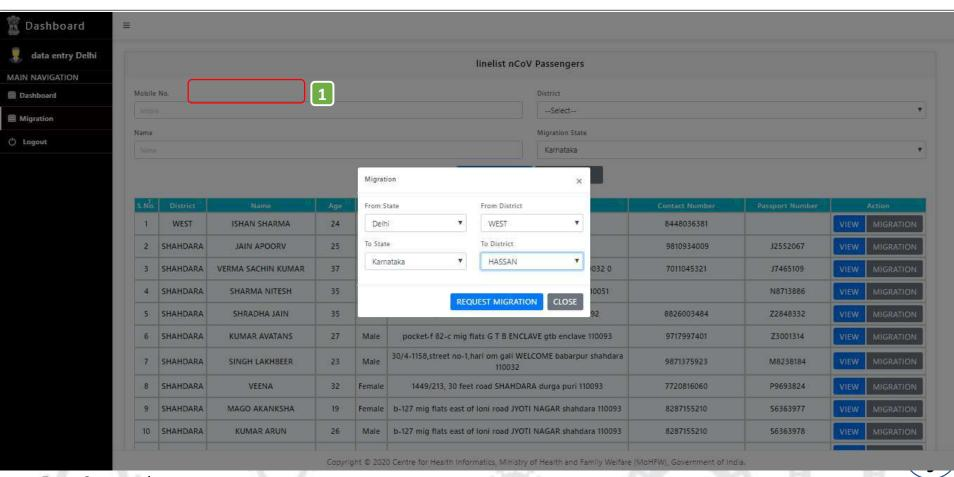
for managing COVID-19

State Level User: District Logistic Buffer Stocks



for managing COVID-19

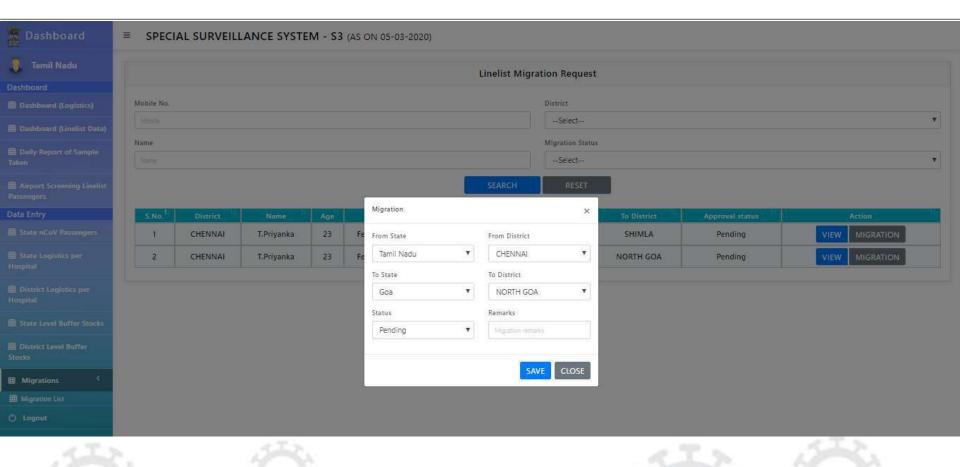
State Level User: Line list Migration Request form



From State and From District, To State and To District.

for managing COVID-19

State Level User: Line list Migration Approval form



for managing COVID-19

Additional Features:

Export to Excel Print Logout

Thank you

